

Ryan Jerving



The Viper















































- 1. Bass, pizz. riff -- no guitar until violins enter
- 2. Cello, pizz. riff, bass shifts to pizz. "comping" with chords
- 3. Viola pizz. riff, cellos, bass continue, guitar enters
- 4. 2nd violins pizz. riff, violas, bass, cello continue -- first soloist enters
- 5. 1st violins pizz. right, 2nd violins, violas, bass, cello continue -- new soloist
- 6. Violas arco, all else continue -- new soloist
- 7. Cellos and violas arco, all else continue -- new soloist
- 8. 2nd violins arco, cellos and violas arco down the octave, all else continue -- new soloist
- 9. 1st violins arco, all else continue -- new soloist

















1. Bass, pizz. riff -- no guitar until violins enter

2. Cello, pizz. riff, bass shifts to pizz. "comping" with chords

3. Viola pizz. riff, cellos, bass continue, guitar enters

4. 2nd violins pizz. riff, violas, bass, cello continue -- first soloist enters

5. 1st violins pizz. right, 2nd violins, violas, bass, cello continue -- new soloist

6. Violas arco, all else continue -- new soloist

7. Cellos and violas arco, all else continue -- new soloist

8. 2nd violins arco, cellos and violas arco down the octave, all else continue -- new soloist

9. 1st violins arco, all else continue -- new soloist




Another Day









- 1. Bass, pizz. riff -- no guitar until violins enter
- 2. Cello, pizz. riff, bass shifts to pizz. "comping" with chords
- 3. Viola pizz. riff, cellos, bass continue, guitar enters
- 4. 2nd violins pizz. riff, violas, bass, cello continue -- first soloist enters
- 5. 1st violins pizz. right, 2nd violins, violas, bass, cello continue -- new soloist
- 6. Violas arco, all else continue -- new soloist
- 7. Cellos and violas arco, all else continue -- new soloist
- 8. 2nd violins arco, cellos and violas arco down the octave, all else continue -- new soloist
- 9. 1st violins arco, all else continue -- new soloist
- 10. 1st violins arco up the octave, all else continue -- new soloist. This goes for as many repeats as needed until cue




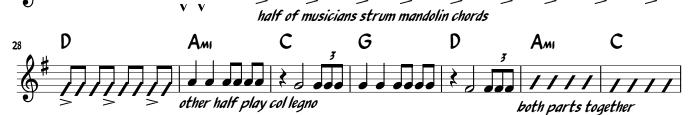


J = 144























- 1. Bass, pizz. riff -- no guitar until violins enter
- 2. Cello, pizz. riff, bass shifts to pizz. "comping" with chords
- 3. Viola pizz. riff, cellos, bass continue, guitar enters
- 4. 2nd violins pizz. riff, violas, bass, cello continue -- first soloist enters
- 5. 1st violins pizz. right, 2nd violins, violas, bass, cello continue -- new soloist
- 6. Violas arco, all else continue -- new soloist
- 7. Cellos and violas arco, all else continue -- new soloist
- 8. 2nd violins arco, cellos and violas arco down the octave, all else continue -- new soloist
- 9. 1st violins arco, all else continue -- new soloist



Another Day



_ = 144


















1. Bass, pizz. riff -- no guitar until violins enter

2. Cello, pizz. riff, bass shifts to pizz. "comping" with chords

3. Viola pizz. riff, cellos, bass continue, guitar enters

4. 2nd violins pizz. riff, violas, bass, cello continue -- first soloist enters


5. 1st violins pizz. right, 2nd violins, violas, bass, cello continue -- new soloist

6. Violas arco, all else continue -- new soloist

7. Cellos and violas arco, all else continue -- new soloist

8. 2nd violins arco, cellos and violas arco down the octave, all else continue -- new soloist

9. 1st violins arco, all else continue -- new soloist











- 1. Bass, pizz. riff -- no guitar until violins enter
- 2. Cello, pizz. riff, bass shifts to pizz. "comping" with chords
- 3. Viola pizz. riff, cellos, bass continue, guitar enters
- 4. 2nd violins pizz. riff, violas, bass, cello continue -- first soloist enters
- 5. 1st violins pizz. right, 2nd violins, violas, bass, cello continue -- new soloist
- 6. Violas arco, all else continue -- new soloist
- 7. Cellos and violas arco, all else continue -- new soloist
- 8. 2nd violins arco, cellos and violas arco down the octave, all else continue -- new soloist
- 9. 1st violins arco, all else continue -- new soloist
- 10. 1st violins arco up the octave, all else continue -- new soloist. This goes for as many repeats as needed until cue









1. Bass, pizz. riff -- no guitar until violins enter

2. Cello, pizz. riff, bass shifts to pizz. "comping" with chords

3. Viola pizz. riff, cellos, bass continue, guitar enters

4. 2nd violins pizz. riff, violas, bass, cello continue -- first soloist enters

5. 1st violins pizz. right, 2nd violins, violas, bass, cello continue -- new soloist

6. Violas arco, all else continue -- new soloist

7. Cellos and violas arco, all else continue -- new soloist

8. 2nd violins arco, cellos and violas arco down the octave, all else continue -- new soloist

9. 1st violins arco, all else continue -- new soloist

